




SAS Thread Bars and Accessories Hollow Bars and Strand Anchors Formwork Bars and Ultra Low Temperature Steel

SAS SYSTEMS



SAS Stressteel Inc. company overview

SAS Stressteel is your trusted partner for the most challenging projects.

SAS Systems have long been the preferred material for the most advanced applications. Our unique approach to supply perfectly matched connectors and related accessories has made SAS Systems the most recognized partner in the world of advanced engineering.

Our high strength reinforcement systems have been used in some of the most iconic landmark buildings in the US and worldwide.


The product range of SAS Systems features various grades of high quality hot-rolled threaded bars, hollow core bars and strand systems. With bars ranging from $\frac{3}{4}$ to 3 in diameter, we are able to de-

sign perfectly engineered solutions for your project. Readily available grades of threaed bars are grade 75/80, grade 97 and grade 150 for post-tensioning applications.

With warehouses located in Fairfield, New Jersey and Fremont, California we are well represented to satisfy your needs. In addition, we have local technical sales and engineering professionals located throughout North America. From Florida to the entire province of Canada, our team is ready to assist you with your next project


Our parent company, the Max Aicher Group, operates various steel mills throughout North America and Europe, including the Stahlwerk Annahuette, the oldest continuay operating steel mill in the world, dating back to the year 1537.



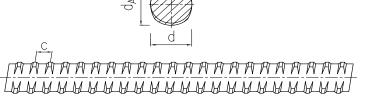




SAS thread bars grade 75/80 for geotechnical and reinforcing applications based on ASTM A615







SAS thread bar hot rolled, ribbed - left hand thread

SAS Stressteel Inc. carries a full line of matching accessories from Hex Nuts to "couplers", including oversized versions for hot dipped galvanized and epoxy coated applications. Our SAS grade 75/80 bars conform to ASTM A615.

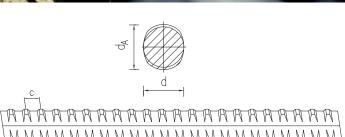
areas of application	nor	minal diam	eter	yield load	ultimate load	cross section area	weight	item No.	elong	gation
	#	[in]	[mm]	[kips]	[kips]	[in²]	[lb/ft]		A _{gt} [%]	A ₁₀ [%]
SAS grade 75										
	4		12	13.1	15.1	0.175	0.60	120GL		
			14	17.9	20.7	0.239	0.81	140GL		
	5	5/8	16	23.4	26.8	0.312	1.06	160GL		
reinforcing systems	6	3/4	20	36.5	42.5	0.487	1.66	200GL		
	8	1	25	57.1	65.6	0.761	2.59	250GL		
	9	1 1/8	28	71.6	82.5	0.955	3.25	280GL	6	10
	10	1 1/4	32	93.5	106.8	1.246	4.24	320GL		
geotechnical systems	11	1 3/8	36	118.6	136.0	1.581	5.37	360GL		
	13	1 5/8	40	146.5	167.5	1.953	6.63	400GL		
	14	1 3/4	43	168.8	193.8	2.251	7.66	430GL		
	16	2	50	227.9	262.1	3.038	10.35	500GL		
	24	3	75	513.6	546.3	6.848	23.30	750GL	5	
SAS grade 80										
	18	2 1/4	57.5	322.0	408.7	4.025	13.69	575GL	5	
	20	2 1/2	63.5	392.7	498.0	4.909	16.71	635GL	J	

3


SAS thread bars grade 97

high strength reinforcement systems (HSRS®) according to AC 237 / ICC approved grade 97





SAS thread bar hot rolled, ribbed - right hand thread



SAS grade 97 is the perfect solution when high strength reinforcement is demanded. Equally well suited for tension and compression applications SAS grade 97 has been used to realize the most sophisticated projects in modern engineering. Combined with innovative design and value engineered solutions, our products can be used as a high strength alternative to common reinforcement in the construction of high rise buildings and deep foundation elements. SAS grade 97 carries its own ICC approval for high strength reinforcing.

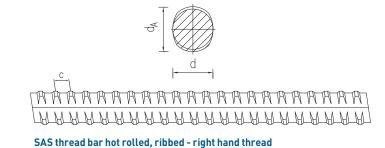
areas of application	nominal diameter		yield ultimate load load		ultimate cross load section area		on		ation	
	#	[in]	[mm]	[kips]	[kips]	[in²]	[lb/ft]		A _{gt} [%]	A ₁₀ [%]
SAS grade 97										
	6	3/4	18	38.2	45.9	0.394	1.34	180AT		
	7	7/8	22	57.1	68.3	0.589	2.00	220AT		
geotechnical systems	8	1	25	73.8	88.3	0.761	2.59	250AT		
	9	1 1/8	28	92.6	110.8	0.955	3.25	280AT		10
	10	1 1/4	30	106.3	127.0	1.096	3.73	300AT		10
tunneling & mining	11	1 3/8	35	144.6	173.1	1.491	5.07	350AT	5	
	14	1 3/4	43	218.3	261.2	2.251	7.66	430AT		
	16	2	50	295.1	353.0	3.043	10.35	500AT		
high-strength reinforcement	18	2 1/4	57.5	390.5	466.9	4.025	13.69	575AT		
	20	2 1/2	63.5	476.2	569.7	4.909	16.71	635AT		
	24	3	75	664.2	794.7	6.848	23.30	750AT		

SAS stress bars grade 150

post-tensioning bars based on ASTM A722 TYPE II







SAS post-tensioning bars are an integral part of modern post-tensioning solutions in bridge construction, structural engineering and the retrofitting of structures. Due to the manufacturing process, SAS grade 150 steel bars, as compared to standard bars, feature a distinct and well defined yield point while at the same time possessing high strength and ductility.

areas of application	nom diam		yield load	ultimate load	cross section area	weight	item no.	elong	ation
	[in]	[mm]	[kips]	[kips]	[in²]	[lb/ft]		A _{gt} [%]	A ₁₀ [%]
SAS grade 150									
	3/4	18	51.7	57.3	0.374	1.32	180WR		
	1	26.5	118.0	130.4	0.854	3.01	265WR		
geotechnical systems	1-1/4	32	170.9	190.0	1.246	4.39	320WR	_	7
	1-3/8	36	215.8	240.5	1.581	5.56	360WR	5	/
post-tensioning systems	1-5/8	40	267.5	296.7	1.948	6.86	400WR		
	1-7/8	47	370.9	409.2	2.689	9.47	470WR		
	2-1/4	57	484.5	600.5	4.001	14.08	570W		
	2-1/2	65	625.0	774.9	5.163	18.21	650W	4	
	3	75	829.5	1027.8	6.848	24.12	750W		

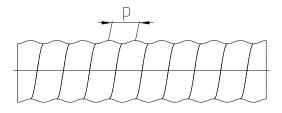
5

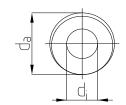
SAS hollow bars and accessories

self-drilling hollow bar systems and accessories

SAS strand anchors domestic and non-domestic strand solutions available







SAS Stressteel carries a full line of hollow bar accessories to ensure accelerated production. Various types of drill bits are available to suit a variety of soil and ground conditions.

Туре	Unit	R38	R51	RR64	RR76	RR108
Ratio		H0500-38	H0800-51	H1200-64	H1600-76	H2400-108
d _a	[in]	1.50	1.97	2.52	3.03	4.25
d _i	[in]	0.73	1.14	1.52	2.03	3.25
р	[in]	0.50	0.50	0.32	0.32	0.32
So	[in²]	1.147	1.783	2.666	3.519	5.503
weight	[lbs/ft]	3.9	6.0	9.1	12.0	18.7
Fy	[kips]	89.9	141.6	213.6	269.8	400.2
Fu	[kips]	112.4	179.8	269.8	359.7	539.5

With one of the most sophisticated strand machines available, we are proud to offer domestic and non-domestic strand options to be used in the most challenging projects. From the initial design help to the final product, SAS Stressteel has established itself at the top of the industry.

With various approvals, from the City of LA to the California Department of Transportation (Caltrans), SAS Stressteel strand anchors have been chosen to be the perfect solution for a variety of infrastructure projects.

SAS Stressteel strand anchors are manufactured in accordance with the Post-Tensioning Institute (PTI) recommendations for prestressed rock and soil anchors. SAS strandanchors are meeting all required standards as set forth in the ASTM A416.

Advantages using SAS Stressteel strand anchors

- Highest quality strand available (domestic and non-domestic)
- Sophisticated strand machine ensuring highest industry standard wax and grease process, ensuring individual coverage of each 7 strand wire.
- Class 1 (permanent application) and Class 2 (temporary application) corrosion protection available
- Additional corrosion protection of anchor heads and hardware available, ranging from epoxy coating to hot dipped galvanizing
- Shop drawing and engineering assistance to our customers
- Stressing equipment with up to date calibration available on rental basis
- Short lead time



SAS stressteel formworks bars

weldable and non-weldable bars including all related accessories

SAS form ties and SAS formwork accessories are used worldwide by well-known leading formwork companies and building contractors to connect and anchor concrete formworks and scaffolding in civil and structural engineering projects.

Although form ties make up only a relatively minor part of the overall formwork system costs, they are of essential structural importance. They absorb and transfer all forces acting onto the formworks and working platforms. Therefore, maximum quality and reliability must be absolutely ensured.

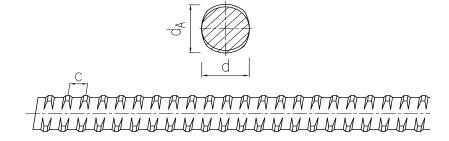
Our accessories meet equally high quality standards. As a rule, they are tested up to the bar's ultimate load. SAS Stressteel offers Formwork Ties in 15mm (5/8"), 20mm (7/8") and 26.5mm (1 inch) diameters.

areas of application		ninal neter	yield load	ultimate load	cross section area	weight	item no.	elong	ation
	[in]	[mm]	[kips]	[kips]	[in²]	[lb/ft]		A _{gt} [%]	A ₁₀ [%]
SAS grade 160 FA									
	5/8	15	35.7	43.8	0.274	0.97	150FA	3	
formwork ties	3/4	20	63.6	77.6	0.487	1.72	200FA		7
	1	26.5	111.3	136.2	0.854	3.01	265FA	2	
SAS grade 150 FC									
formwork ties	5/8	15	35.7	41.8	0.274	0.97	150FC	3	7
Torniwork des	3/4	20	63.6	74.2	0.487	1.72	200FC	3	/
SAS grade 150 E	1	26.5	118.0	130.4	0.854	3.01	265E	2	7





SAS ULTS cryogenic bars for the construction of LNG Tanks SAS ULTS 500/600 SAS ULTS Ultra Low Temperatur Steel (-165°C)



SAS thread bar hot rolled, ribbed - left hand thread

SAS Stressteel ULTS has been developed for the construction of large scale LNG Tanks. SAS ULTS has been used for a variety of LNG projects throughout the world and has surpassed all required testing to be used in such demanding applications.

SAS 500/600 fulfills all the requirements set forth in the updated DIN EN 14620-3, the internationally adapted standard for ULTS material testing.

SAS 500/600 ULTS is the threaded bar solution and cost cutting alternative to cryogenic rebar. The very high ductility of the material exceeds the requirements of the standards for ultra-low temperature applications. All known advantages of the thread bar geometry persist in this cryogenic material. Full line of accessories available to revolutionize the way LNG tanks are manufactured.

areas o	of application	nor	minal diam	ieter	yield load	ultimate load	cross section area	weight	item No.	elongation
		#	[in]	[mm]	[kips]	[kips]	[in²]	[lb/ft]		A _{gt} [%] A ₁₀ [%]
SAS 50	0/600 - ULTS									
		4		12	12.8	15.3	0.175	0.60	120UT	
				14	17.3	20.7	0.239	0.81	140UT	>5
		5	5/8	16	22.5	27.2	0.312	1.06	14001 ≥5 160UT	
	Ultra Low Temperature Steel	6	3/4	20	36.0	42.3	0.487	1.66	200UT	$(A_g > 3.0)$ (NSR ≥ 1.0)
		8	1	25	55.1	66.3	0.761	2.59	250UT	(Yield ratio ≥ 1.15)
		9	1 1/8	28	69.7	83.2	0.955	3.25	280UT	acc. EN14620-3:2006
		10	1 1/4	32	91.1	108.4	1.246	4.24	320UT	



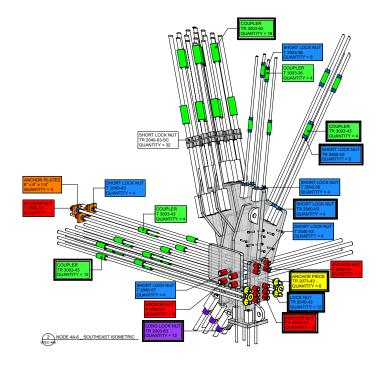
SAS Stressteel accessories SAS Stressteel services

SAS Stressteel Inc. carries a complete line of perfectly matched accessories to our thread bar and hollow bar products.

All SAS System accessories comply with the highest quality standards to ensure perfect connectivity between the individual system components. In addition, we offer oversized accessories to be used with hot-dipped galvanized and epoxy coated bars for special applications where additional corrosion protection is desired or required.

All our accessories are designed to carry the nominal load capacity of the respective bars to ensure ultimate safety. Custom solutions are available on request. Please contact us for more information.





SAS Stressteel Inc. offers custom solutions for various projects, ranging from engineering support to the construction of our industry leading pre-build caissons and reinforcing segments.

Our engineering services include complete structural calculations and custom solutions for the most challenging engineering projects to date. Our subsequent fabrication ensures that all elements are realized in the perfect manner to be delivered and installed at your job site.

SAS Stressteel Inc. overs various corrosion protection measurements, ranging from Hot Dipped Galvanized bars to Epoxy Coating and Double Corrosion Protected anchors.

Our caisson elements are color coded for easy assembly on the job site, ensuring timely installation and resulting in monetary savings over traditionally assembled reinforcing elements.

SAS Stressteel Inc. Strand Anchors are manufactured on the most modern strand machine and shipped in a space saving configuration to ensure economical transportation.





11

SAS thread har

areas of application	nor	nominal diameter ø			yield load ultimate load o	cross section area	weight	weight item no.		elongation		
	#	[in]	[mm]	[kips]	[kips]	[in²]	[lb/ft]		A _{qt} [%]	A ₁₀ [%]		
SAS grade 75			12	13.1	15.1	0.175	0.60	120GL				
			14	17.9	20.7	0.173	0.81	140GL				
	5	5/8	16	23.4	26.8	0.312	1.06	160GL				
reinforcing systems	6	3/4	20	36.5	42.5	0.487	1.66	200GL				
	8	1	25	57.1	65.6	0.761	2.59	250GL				
	9	1 1/8	28	71.6	82.5	0.955	3.25	280GL	6	10		
	10	1 1/4	32	93.5	106.8	1.246	4.24	320GL				
	11	1 3/8	36	118.6	136.0	1.581	5.37	360GL				
geotechnical systems		1 5/8	40	146.5	167.5	1.953	6.63	400GL				
	14	1 3/4	43	168.8	193.8	2.251	7.66	430GL				
	16	2	50	227.9	262.1	3.038	10.35	500GL				
	24	3	75	513.6	546.3	6.848	23.30	750GL	5			
SAS grade 80												
	18	2 1/4	57.5	322.0	408.7	4.025	13.69	575GL	5			
	20	2 1/2	63.5	392.7	498.0	4.909	16.71	635GL	J			
SAS 500 / 600 - ULTS												
			12	12.8	15.3	0.175	0.60	120UT		_		
			14	17.3	20.7	0.239	0.81	140UT	≥	:5		
Ultra Low Temperature Steel	5	5/8	16	22.5	27.2	0.312	1.06	160UT	Δ	>3,0)		
	6	3/4	20	36.0	42.3	0.487	1.66	200UT		R ≥1,0)		
	8	1	25	55.1	66.3	0.761	2.59	250UT		atio ≥ 1,15]		
	9	1 1/8	28	69.7	83.2	0.955	3.25	280UT	acc. EN1	4620-3:20		
	10	1 1/4	32	91.1	108.4	1.246	4.24	320UT				
SAS grade 97		a.l.					1.01	1001=				
	6	3/4	18	38.2	45.9	0.394	1.34	180AT				
geotechnical systems	7	7/8	22	57.1	68.3	0.589	2.00	220AT	_			
	8	1	25	73.8	88.3	0.761	2.59	250AT				
	9	1 1/8	28	92.6	110.8	0.955	3.25	280AT		40		
NIA	10	1 1/4	30	106.3	127.0	1.096	3.73	300AT		_	-	10
tunneling & mining	11	1 3/8	35	144.6	173.1	1.491	5.07	350AT	5			
	14	1 3/4	43	218.3	261.2	2.251	7.66	430AT				
	16	2	50	295.1	353.0	3.043	10.35	500AT				
high-strength reinforcement	18	2 1/4	57.5	390.5	466.9	4.025	13.69	575AT				
	20	2 1/2	63.5	476.2	569.7	4.909	16.71	635AT				
CAC mundo 150	24	3	75	664.2	794.7	6.848	23.30	750AT				
SAS grade 150		2//	10	E1 7	F7.0	0.27/	1.00	100WD				
post-tensioning systems		3/4	18 26.5	51.7 118.0	57.3 130.4	0.374 0.854	1.32 3.01	180WR 265WR				
post-tensioning systems		1 1/4	32	170.9	190.0	1.246	4.39	320WR				
		1 3/8	36	215.8	240.5	1.581	5.56	360WR	5	7		
geotechnical systems		1 5/8	40	267.5	296.7	1.948	6.86	400WR				
geoteenineat systems		1 7/8	47	370.9	409.2	2.689	9.47	470WR				
		2 1/4	57	484.5	600.5	4.001	14.08	570W				
		2 1/2	65	625.0	774.9	5.163	18.21	650W	4			
		3	75	829.5	1027.8	6.848	24.12	750W				
	For 3/4" to					and maximum jac						
						nd maximum jacki						
AS grade 160 FA												
		5/8	15	35.7	43.8	0.274	0.97	150FA	0			
formwork ties		7/8	20	63.6	77.6	0.487	1.72	200FA	3	7		
			26.5	111.3	136.2	0.854	3.01	265FA	2			
SAS grade 150 FC												
formularly ties		5/8	15	35.7	41.8	0.274	0.97	150FC	2	77		
formwork ties		7/8	20	63.6	74.2	0.487	1.72	200FC	3	7		
		1		118.0	130.4	0.854	3.01	265E				

accessories for all dimensions and applications available

